DA-682C Series

x86 2U 19-inch rackmount computers with 7th Gen Intel® Core™ CPU, 2 expansion slots. wide operating temperature

Preliminary

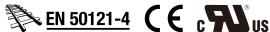


Features and Benefits

- IEC 61850-3, IEEE 1613, and IEC 60255 compliant for power substation automation systems
- 7th Generation Intel® Core™ Processor
- · DDR4 memory slot; up to 32 GB capacity
- Two hot-swappable 2.5-inch HDD or SSD storage expansion trays
- EN 50121-4 compliant for railway wayside applications
- Redundant power supply (100 to 240 VAC/VDC)

Certifications









Introduction

The DA-682C computer is built around an Intel® Celeron® or Intel® Core™ i3, i5, or i7 CPU and comes with dual display ports (2 x HDMI), 5 USB ports, 6 Gigabit LAN ports, two 3-in-1 RS-232/422/485 serial ports, 6 digital input ports, and 2 digital output ports. The DA-682C is equipped with 2 hot-swappable 2.5" HDD/SSD slots and supports the Intel® RST RAID 0/1 functionality.

Additional value and convenience is provided through a modular design with two independent slots for flexible system integration and expansion. Users have the option to add a variety of different communications modules, including an 8-port RS232/422/485 module and a 4-port 10/100/1000 Mbps LAN module.

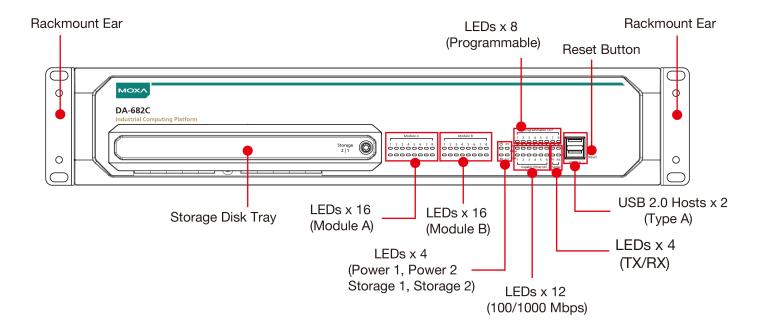
With IEC 61850-3 and IEEE 1613 compliance, the DA-682C is sure to deliver stable and reliable system operation for power applications. It also complies with the IEC 60255 standard, which covers the protection of electrical relays in a smart substation. IEC 60255 is one of the most widely used standards for testing relays and protection equipment, and compliance with the standard ensures that the DA-682C will work reliably and seamlessly with IEDs as part of a robust substation automation system.

EN 50121-4 compliance confirms that the DA-682C can deliver stable and reliable system operations in rail wayside applications, such as station SCADA systems, wayside disaster prevention, traction power, and signaling and safety systems to provide an integrated view of your smart rail setup. The housing is a standard 2U, 19-inch wide, rack-mountable rugged enclosure. This robust, rackmount design provides the hardened protection needed for industrial environment applications.

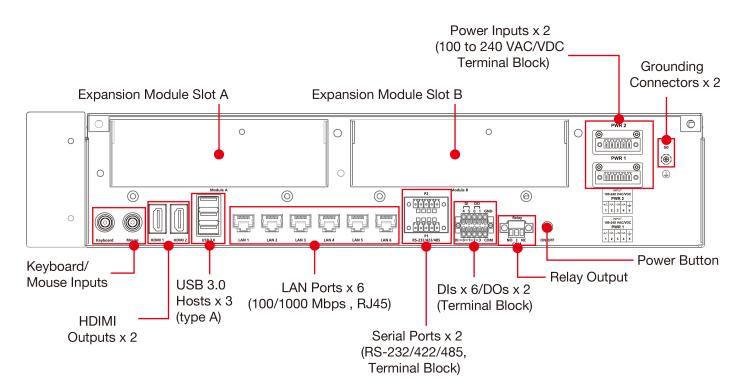


Appearance

Front View



Rear View



Specifications

Computer	
CPU	Intel® Core [™] i7-7600U, 2C/4T, 2.8 GHz Intel® Core [™] i5-7300U, 2C/4T, 2.6 GHz Intel® Core [™] i3-7100U, 2C/4T, 2.4 GHz Intel® Celeron® 3965U, 2C/2T, 2.2 GHz
System Memory Slot	SODIMM DDR4 slot x 2



DRAM	32 GB max. capacity (SODIMM x 2, each supporting 2133 MHz and 16 GB maximum per module) $\frac{1}{2}$	
Graphics Controller	Intel® HD Graphics 630	
Storage Slot	2.5-inch HDD/SSD slots x 2	
Supported OS	Windows 10 Embedded IoT Ent 2019 LTSC 64-bit Linux Debian 9 Note: OS available by CTOS	
Computer Interface		
Video Output	HDMI x 2, HDMI connector (type A)	
USB 2.0	USB 2.0 hosts x 2, type-A connectors 2 ports in the front	
USB 3.0	USB 3.0 hosts x 3, type-A connectors 3 ports in the rear	
Ethernet Ports	Auto-sensing 10/100/1000 Mbps ports (RJ45 connector) x 6	
Serial Ports	RS-232/422/485 ports x 2, software-selectable (terminal block)	
LED Indicators		
System	Power x 1 Storage x 1 Programmable x 8	
Serial	2 per port (Tx, Rx)	
LAN	2 per port (10/100/1000 Mbps)	
Serial Interface		
Baudrate	300 bps to 115.2 kbps	
ESD	8 kV (level 4)	
Isolation	2 kV	
Serial Standards	RS-232/422/485	
Surge	2 kV	
Connector	Terminal block	
Serial Signals		
RS-232	TxD, RxD, RTS, CTS, DTR, DSR, DCD, GND	
RS-422	Tx+, Tx-, Rx+, Rx-, GND	
RS-485-2w	Data+, Data-, GND	
RS-485-4w	Tx+, Tx-, Rx+, Rx-, GND	
Power Parameters		
Power Button	Reset button (front panel) ON/OFF (rear panel)	
Power Consumption	100 W (max.)	

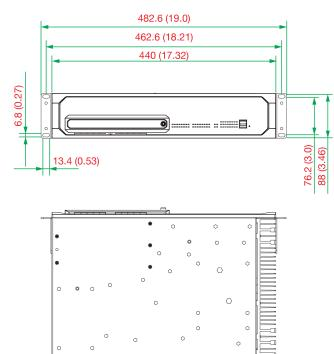


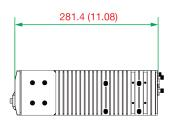
Physical Characteristics		
Housing	Metal	
Installation	19-inch rack mounting	
Weight	9,900 g (21.82 lb)	
Environmental Limits		
Operating Temperature	-40 to 70°C (-40 to 158°F)	
Storage Temperature (package included)	-40 to 85°C (-40 to 185°F)	
Ambient Relative Humidity	5 to 95% (non-condensing)	
Standards and Certifications		
EMC	EN 61000-6-2/-6-4	
ЕМІ	CISPR 32, FCC Part 15B Class A	
EMS	IEC 61000-4-8: 20 A/m IEC 61000-4-2 ESD: Contact: 8 kV; Air: 15 kV IEC 61000-4-3 RS: 80 MHz to 1 GHz: 10 V/m IEC 61000-4-4 EFT: Power: 4 kV; Signal: 4 kV IEC 61000-4-5 Surge: Power: 4 kV; Signal: 4 kV IEC 61000-4-6 CS: 10 V IEC 61000-4-11 DIPs	
Power Substation	IEC 61850-3, IEEE 1613	
Protection Relay	IEC 60255	
Safety	UL 60950-1	
Shock	IEC 60068-2-27, IEC 60870-2-2, IEC 61850-3 Edition 1.0	
Declaration		
Green Product	Rohs, Crohs, Weee	
МТВБ		
Time	365,750 hrs	
Standards	Telcordia SR332	
Warranty		
Warranty Period	3 years	
Details	See www.moxa.com/warranty	
Package Contents		
Device	1 x DA-682C Series computer	
Installation Kit	1 x rack-mounting ear	
Documentation	1 x quick installation guide 1 x warranty card	
Note	This product requires additional modules (sold separately) to function.	



Dimensions

Unit: mm (inch)





Ordering Information

Model Name	СРИ	Power Input 100-240 VAC/VDC	Operating Temp.
DA-682C-KL1-HH-T	Intel® Celeron® 3965U	Dual Power	-40 to 70°C
DA-682C-KL3-HH-T	Intel® Core™ i3-7100U	Dual Power	-40 to 70°C
DA-682C-KL5-HH-T	Intel® Core™ i5-7300U	Dual Power	-40 to 70°C
DA-682C-KL7-HH-T	Intel® Core™ i7-7600U	Dual Power	-40 to 70°C

Accessories (sold separately)

Expansion Modules

DN-LN04-RJ	4-port 10/100/1000 Mbps PCle LAN module (RJ-45 connectors)
DN-SP08-I-TB	8-port RS-232/422/485 PCle serial module (Terminal Block, software selectable)
DN-SP08-I-DB	8-port RS-232/422/485 PCle serial module (DB9 connector, software selectable)

© Moxa Inc. All rights reserved. Updated Sep 12, 2019.

This document and any portion thereof may not be reproduced or used in any manner whatsoever without the express written permission of Moxa Inc. Product specifications subject to change without notice. Visit our website for the most up-to-date product information.